

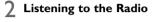
PHILIPS

1 Choosing Power Supply

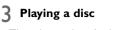
a Connect the AC power cord to the **AC MAINS** inlet and the wall socket.

-OR-

b Open the battery door and insert 6x C batteries (not included).

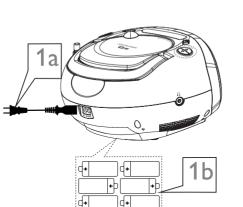


- a Push the source selector to **TUNER**.
- b Push **BAND** to **FM** or **MW**.
- c Press and hold **PROG** until *AuE* flashes.
- Available stations are programmed.
- d Press **ALB/PRE +**,- until the desired preset station is displayed.



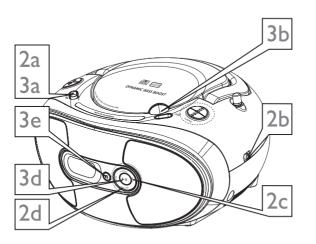
This player plays Audio Discs including CD-R/CD-RW and MP3.

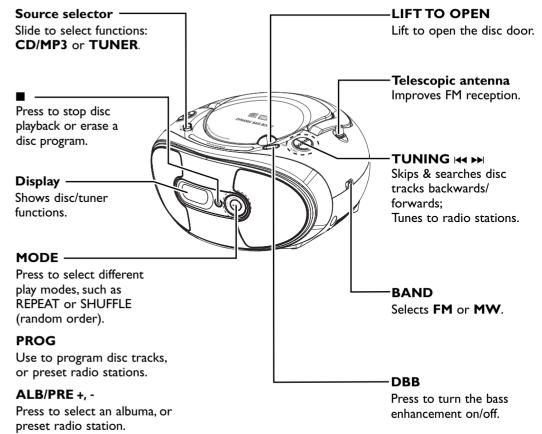
- a Push the source selector to CD/MP3.
- b Lift the disc door at **LIFT TO OPEN** to open.
- c Insert a disc with the printed side facing up and close the door.
- d Press ►II to start playback.
- e To stop disc playback, press ■.



6 x R14 · UM-2 · C-CELLS

R-14, UM-2 or C-cells (not included)





►II

Press to start or pause disc playback.

